


Write down numbers as required

After	Before
	3
9	
115	12
19	17
24	26
28	29
37	36
39	38
14	42
8	50


Between		
3		<u></u>
7		9
13		15
18		20
22		24
26		28
3 1		33
3 5		37
42		44
48		50






Math Book reater than > / Less than </ equal to = fill in the box with > or < or =12 13 14 15 16 17 18 19 20

Prep-II Write down the missing numbers in the blank ball (1-50)



Join the dots in order and colour the pictures formed






.10



2.




Tall-Short and Long-Short


Put a tick (✓) on the tall object:




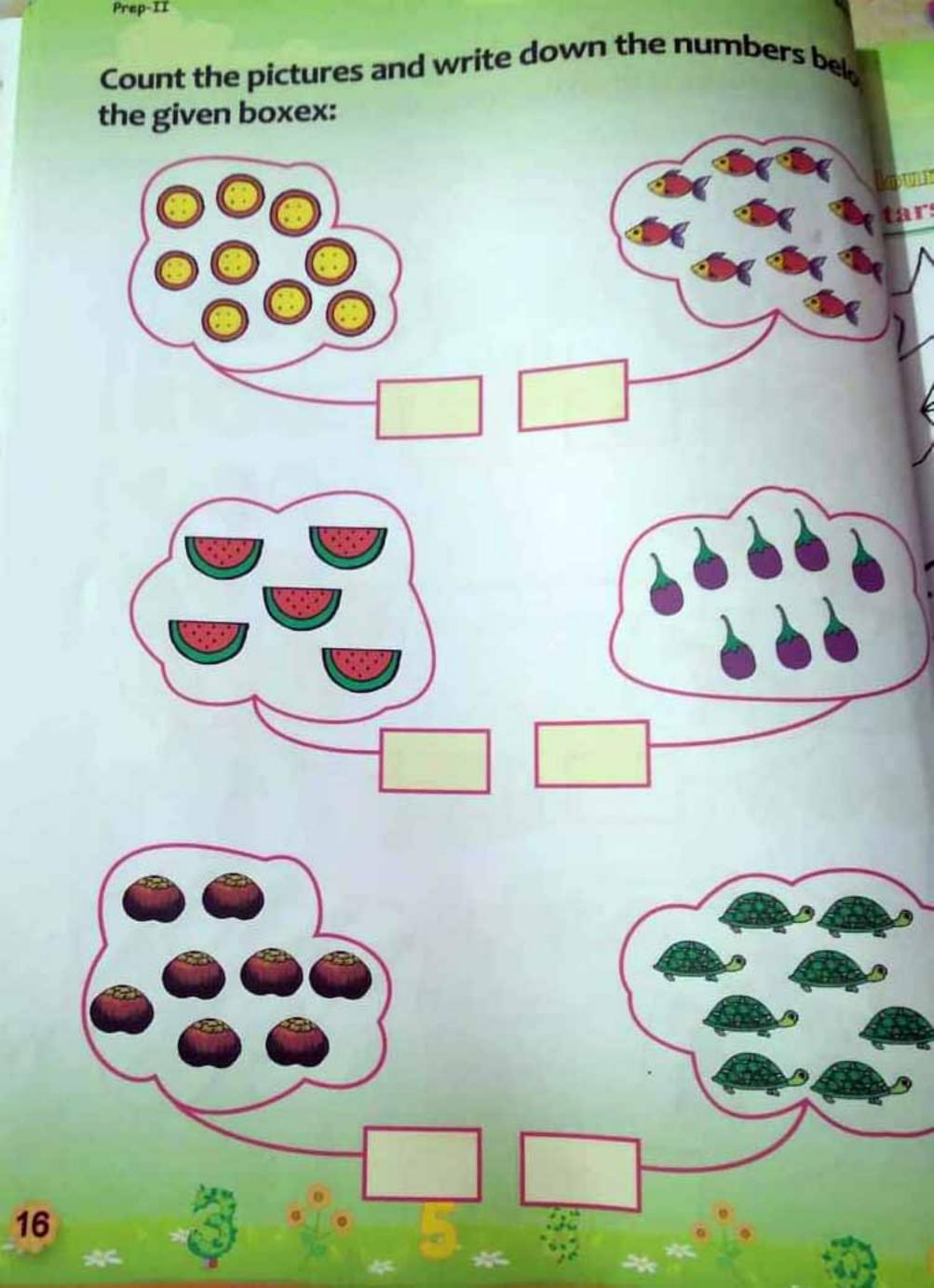
Put a tick (✓) on the short one:

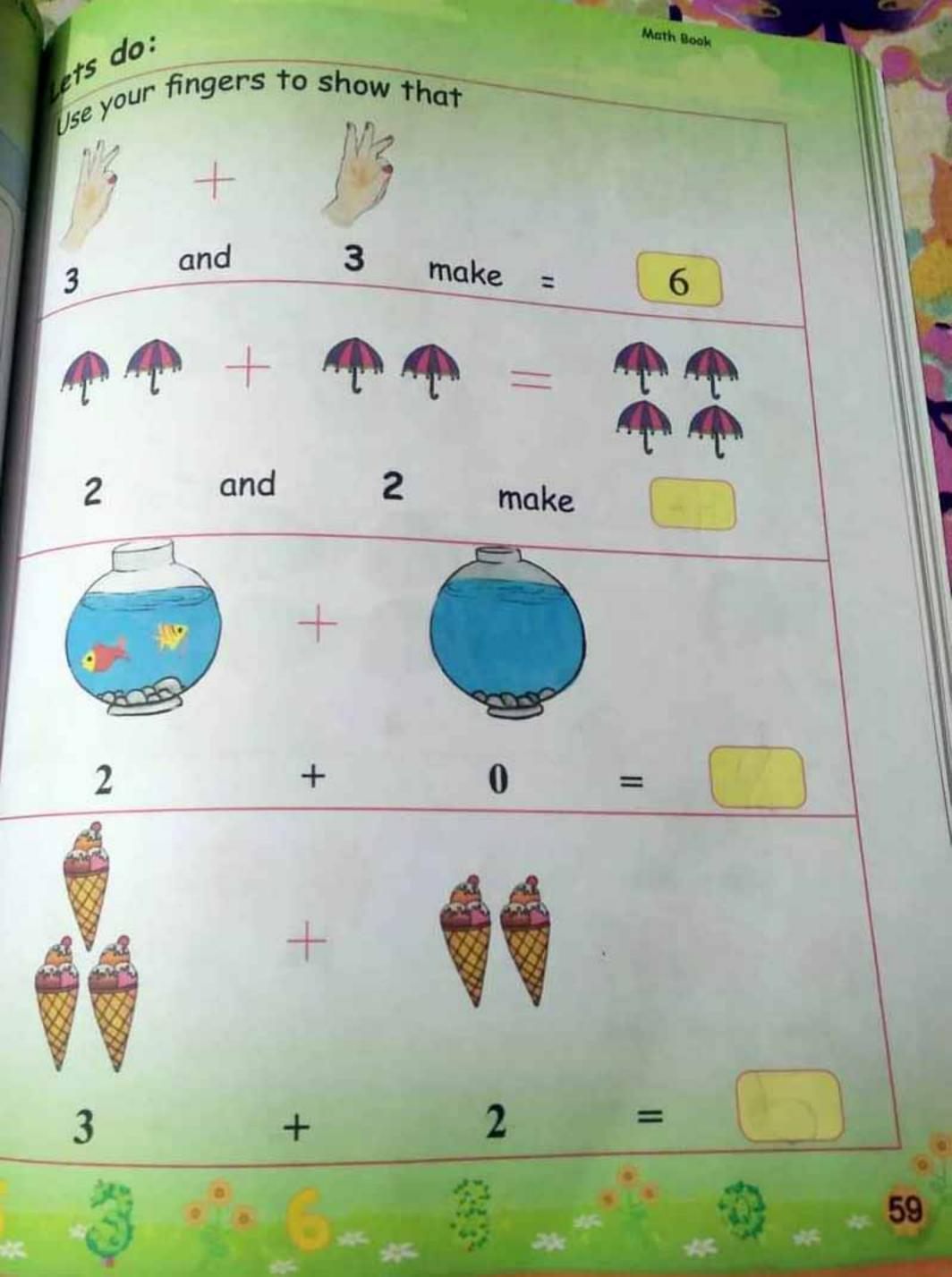
















Sorting

Draw lines to join all the things you see in a bed room. Leave out the things you don't see in a bed room.





Colour the things we eat.




Chapter-15

নিচের প্রদন্ত খালি ঘরে ক্রমানুসারে শূন্যছান পূরণ কর (১-১৫) ঃ









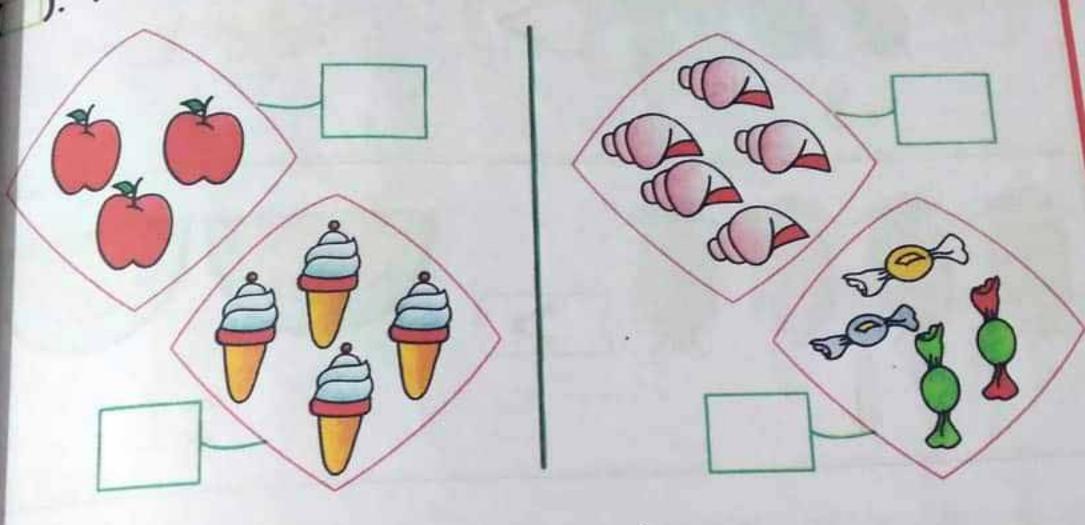
Chapter-8

Number Comperision (More and Less)

the teacher: Let children carry out such activites in the class with concrete objects such pencils, erasers, counters, etc. before attempting the exercise on paper.

Write the number of objects in each set in the box .

Then tick (1) the set which has more.



Now tick (1) the set which has less.

